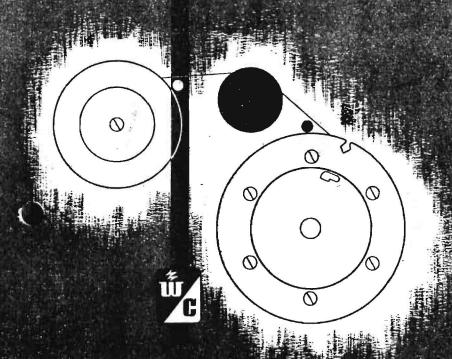

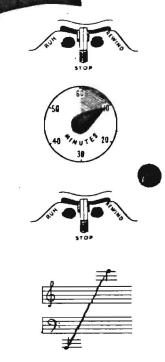
Instructions—for operating WEBSTER-CHICAGO MODEL 180 Electronic Memory Wire Recorder






- 1. Automatic Stops—these stops shut off the entire recorder automatically at the end of the wire in either direction. They reset automatically when the control lever is moved to "stop."
- 2. Elapsed Time Indicator—Times every recording, or can be reset to zero manually for timing any section of a recording.
- 3. Lock-Fast Operating Lever—Controls the motion of either spool for recording, listening or rewinding. Resets the Automatic Stops when the lever is placed at "Stop" position. This lever also controls a set of "Memory" brakes that prevent the drums from running too fast, snarling the wire. Accordingly, a foot pedal switch should not be used on the Model 180 Electronic Memory.
- 4. Expanded Toral Range—The result of expert engineering in the amplifier design. Makes it possible to record and play back voice or music with clear, life-like tonal quality.



- 5. Volume Control Knob—It's turned exactly radio volume control. It should never be too loud, or distortion will result. Always the volume to a point where the Recording Indicator just flashes on the loudest "pea voice or music. Do not increase the volume the low-level parts of a recording, or the ynamic range of the original program (the and soft passages) will be "compressed" a play back will be all at one volume level.
- 6. Record-Listen Switch—For recording or enthis switch is turned to "Record." For liste is turned to "Listen." This switch should be turned to "Listen" before rewinding to the possibility of an accidental erasure.
- 7. Input Socket—Fits the three-prong "Jones on the microphone cord.
- 8. Triple-Purpose Recording Head—Records, back and erases. While operating, the rechead rises and falls to wind the wire even smoothly on either spool.
- 9. Removable Take-up Drum—Lifts right o mandrel for quick, easy change of wire whe tinuous recording for over an hour is d
- 10. Recording Level Indicator—This tells whyour volume control is properly adjusted, the light flashes only on the loudest to voice or music being recorded, the volu adjusted correctly.
- 11-12. Output Selector Switch and Socket—To this switch to No. 1 position permits lis to wire recordings through the internal spon the Model 180. No. 2 position connects of the output transform e output socket for an auxiliary louds with 500 Ohm input. No. 3 position is fooing the Model 180 through a public as system, high fidelity amplifier, your radio re or crystal headphones. This is a impedance" output. USE ONLY CRY HEADPHONES when monitoring.
- 13. Tone Control Knob—Also the "Off-On" s
 It controls both the amplifier and the 1
 During recording this knob should be turn
 the way to the right to record higher freque
 In listening it can be adjusted to individua



• Have you started recordings of your growing children's voices? Sound will make so much more of those snapshots inlater years. Grandma should be on wire, too. The thrill of hearing her voice in a few years will be ample reward in itself for your entire wire-recording investment. Friends will sit up and notice your movies and slide films if you play a prepared commentary to accompany them.

Keep your Electronic Memory handy and you will always be grateful for wonderful wirerecordings.



For Extra Utility,
Convenience and
enjoyment of your
ELECTRONIC MEMORY

Scientific Badio Service

Webster-Chicago Accessories provide the wire recording enthusiast with extra latitude and closer control of wire recording techniques as his desires and needs expand. The standard Electronic Memory is designed to he simple and admirably achieves that end. When the user proves its simplicity to himself, however, he very naturally finds uses for wire recordings which he had not foreseen and perfects his manipulation of the unit until he requires additional refinements with which reach his new level of ability and discernment.



Model 83 Control Box and Recording Eavel Indicator is a desirable aid to making fine recordings with the Model 80 Electronic Manuary. It reflectes easily to the Model 80 and provides push-butten control for recerting direct from the radio or with the microphone, and playbook through Model 80 speaker or your radio. Favorite radio programs can be recorded wittle you are busy elsewhere. Model 83 operates independently of volume control on the radio. Recording level indicator mater assures perfect control of recording volume.





About he describe Applifer any be used to increase the playback vertices of the Madul SQ. Hackards Manyary, we larger recent at high Used with his Madel 163 formable Record Charle above, this Madel 163 formable Record Charle above, this Madel 163 formable Record and accuracy in the playback of the highest playback and recovered in languaghy inadvantage or manual Madella.

Model of the Rection 547.93



Altrophose Steed for upo with strending 1614-18. Crystel Microphone to an accessive which powell establish week, it is preparatived to model, has a strength out another incompany of the principal powell of the write. She is far any lightness planement of the principalment, re-

MS-111 Alicephone States (for use with Viahase-Chinage WA-UK Microphone).



ingle City Controlly, it is valently colored to the Biograph Myrays Who Louder. The trace plan The fit required highestly road for alternations and provide direct recording from malls or record siverger, jours plantaging leading could record. No. CA-924 [page Cont. Assembl. 10-th.

Webster-Chicago Pre-tested Recording Wire is made from non-rusting stainless steel and is always bright, smooth and easy to handle. It is tested and retested for magnetic, physical and chemical characteristics which assure you of quality tone reproduction, long life and maximum operating facility. It is furnished in quarter, half and full hour spools, always uniform, always dependable. A Nylon leader prevents its detachment from the supply spool and simplifies threading.

Na. W-173,	¼ hour spool, each\$2.	00
No. W-174,	1/2 hour spool, each\$3.	00
Na. W-175,	full hour spool, each\$5.	00



Empty Spools are extremely useful for editing and storing excerpts from other spools, transferring, rewinding, spat recording, etc. Available in metal or bakelite. Keep some on hand. (Bakelite spools take up to $\frac{1}{2}$ hour recordings only.)

No. SP-077—Empty Bakelite Spool, each . . \$0.50 No. SP-176—Empty Metal Spool, each . . . \$0.75



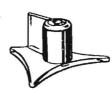
Album for Recorded Wire Spools is a must for the Wire Recording fan. Album is of sturdy cardboard, covered in burgundy semi-waterproof embossed paper. Contains 10 spool-size boxes finished in grey gloss. Titles may be written on the small boxes. Build a library of worthwhile wire recordings.

No.	AL-	17	7-	— I	l ed	rd	•	W	Kı	•	!	5	ю	0	ı	,	1	Ь	U	ı	١,				
90	ıch .					 															. :	\$1	.5	0	



MM-38 Microphose for spare or replacement is the streamlined type for comfortable positioning in the hand. Equipped with a sensitive crystal capable of fine tone pick-up and 8 foot cord and plug.

MM-38-Microphone, complete.....\$14.00



Webster-Chicago Wire Conditioner Is a special alloy permanent magnet mounted on a base, it will offectively "erase" and demagnetize a wire as the wire rubs against it.

No. WC-286—Wire Conditioner, each \$1.75



Output Cord Assembly connects the output of Model 80 Electronic Memory to an outside A.C. speaker or amplifier for increased wire recorder playback volume where desired.

No. CA-924—Output Cord Assembly, 10 fact length complete\$1.75